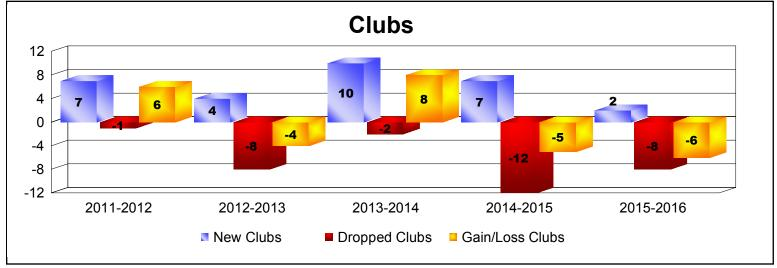
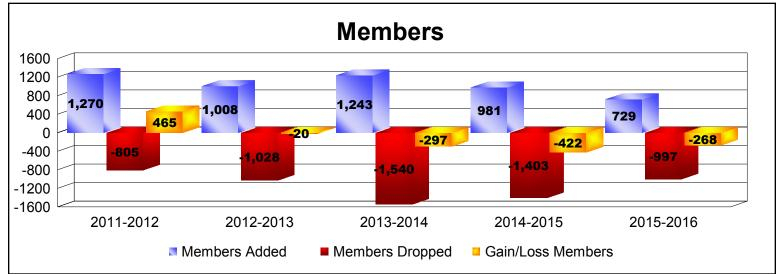
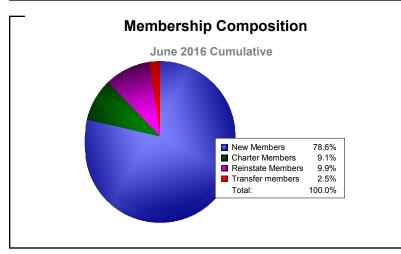
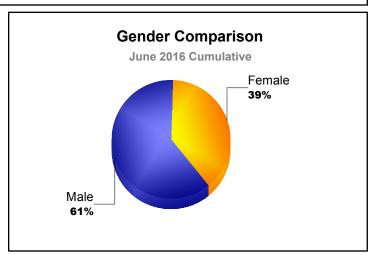
District 323A3 As of June 2016 Cumulative

Year	New Clubs	Dropped Clubs	Gain/ Loss Clubs	New Members	Charter Members	Reinstate Members	Transfer Members	Total Member Added	Total Members Dropped	Gain/ Loss Members
2011-2012	7	-1	6	890	227	138	15	1270	-805	465
2012-2013	4	-8	-4	861	103	37	7	1008	-1028	-20
2013-2014	10	-2	8	743	362	106	32	1243	-1540	-297
2014-2015	7	-12	-5	603	317	45	16	981	-1403	-422
2015-2016	2	-8	-6	573	66	72	18	729	-997	-268
Average	6	-6	0	734	215	80	18	1046	-1155	-108









MBR0065 Page 1 of 1 9/15/2016 10:43:32AM